
An easy to follow guide to help you determine your knife assemblies

) 903-253 () () ()

ર-હામ

Keep your MacDon at peak performance with MacDon Performance Parts!

Insist on MacDon Performance Parts for your MacDon built equipment



Demand the best for your harvest.

Use the MacDon Parts Knife Assembly Guide to know what to order when it is time to replace your knife assemblies on your MacDon header.

DISCOVER:

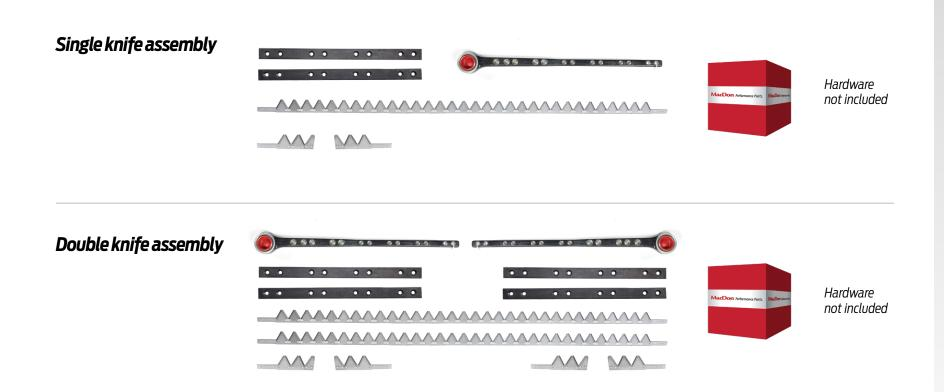
- The questions to ask when looking to replace a knife assembly
- ✓ The correct part numbers specific for your header
- 💉 Easy, simple to use guides

Have a question? PerformanceParts@MacDon.com

Quality knife assemblies for your harvest header

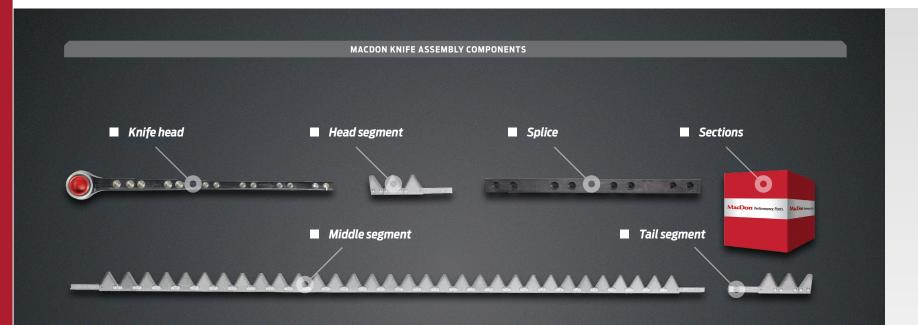
MacDon Performance Parts recognizes the need for long-lasting, high performance knife assembly. Use this guide to reference which parts make up a single knife drive or double knife drive.

MacDon knife assemblies



Get familiar with MacDon knife assemblies

MacDon Performance Parts understands the importance of being able to clearly identify the correct part to be replaced on your MacDon. The guide below consists of the parts which together create a knife assembly. Use this guide to reference which parts are required when replacing either your entire knife assembly or specific parts.



Hardware not included

Convenient knife replacement

MacDon Knife Assembly Kits offers a convenient way for our customers to replace the complete knife on the header with one single package. Each kit contains all necessary knife segments, splice kits, and sections required for a complete replacement.

Refer to the table below to find the kit that suits you most.

MacDon knife assembly kits - 2 series

	SINGLE KNIFE D	DRIVE	
Description		Part #	
Description	Coarse	Fine	Ultra-Coarse
20 foot, single knife	286752	286755	286778
25 foot, single knife	286597	286609	286779
30 foot, single knife	286598	286610	286780
35 foot, single knife	286599	286611	286781
40 foot, single knife	286600	286612	286782

	DOUBLE KNIFE DI	RIVE	
Description		Part #	
Description	Coarse	Fine	Ultra-Coarse
15 foot, double knife	286753	286756	286783
20 foot, double knife	286754	286757	286784
25 foot, double knife	286602	286614	286785
30 foot, double knife	286885	286615	286786
35 foot, double knife	286886	286616	286787
40 foot, double knife	286887	286617	286788
41 foot, double knife	286888	286618	286789
45 foot, double knife	286889	286619	286790
50 foot, double knife	286890	286620	286791

Note: Knife heads are sold separately. Please refer to the reference guide in page 14 to find the correct knife head for your MacDon header.

MacDon knife assembly kits - 1 series and prior

		SINGL	E KNIFE DRIVE	
Description		Part #		MacDon Models
Description	Coarse	Fine	Ultra-Coarse	MacDon Models
20 foot, single knife	-	335488	-	D50, D60, D65, D1
25 foot, single knife	-	335489	335513	D50, D60, D65, D1, FD1
30 foot, single knife	294795	335490	335514	D50, D60, FD70, D65, FD75, D1, D1XL, FD1
35 foot, single knife	294796	335491	335515	D50, D60, FD70, D65, FD75, D1, D1XL, FD1
40 foot, single knife	294797	335492	335516	D50, D60, FD70, D65, FD75, D1, D1XL, FD1

		DOUBL	E KNIFE DRIVE	
Description		Part #		MacDon Models
Description	Coarse	Fine	Ultra-Coarse	MacDon Models
20 foot, double knife	-	335479	-	D50, D60, D65, D1
25 foot, double knife	-	335483	335508	D50, D60, D65, D1
30 foot, double knife	294791	335484	335509	D50, D60, D65, D1, D1XL
35 foot, double knife	294792	335485	335510	D50, D60, D65, D1, D1XL
40 foot, double knife	294793	335486	335511	D50, D60, FD70, D65, FD75, D1, D1XL, FD1
45 foot, double knife	294794	335487	335512	D50, D60, FD70, D65, FD75, D1, D1XL, FD1

Note: Knife heads are sold separately. Please refer to the reference guide in page 14 to find the correct knife head for your MacDon header.

Find your knife assembly

To help our customers select the proper replacement for their MacDon Knife Assembly, MacDon Performance Parts has created 6 easy steps to gather the necessary information so replacing your knife assembly with the proper parts is easy.

Follow these steps through the Knife Assembly Guide for an easy to follow reference guide.

6 Steps for choosing the right knife assembly

Use the MacDon knife assembly guide to ensure an easy to follow process when replacing knife assemblies!

1. Assembly

Single Knife or Double Knife Assembly?



4. Side (only if double knife)

For double knife assemblies,

determine if left hand or right

hand assembly is being replaced.

888 88 55 55 55 64

Remember to order the Necessary splice kits.

2. MacDon model

Select from the MacDon model lineup.



5. Knife head + Splices

Remember to order Knife heads and splices (see last page).



3. Length Determine the length of MacDon header.

6. Box of sections

Order a box of Sections that fits your needs.

Coarse Crops: Wheat, Soybeans, Canola, Cereals and Pulses

Fine Crops: Forage, Grasses, Flax and Lentils



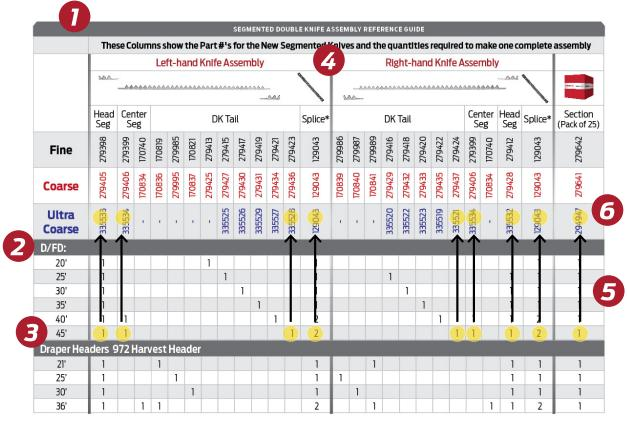
Ultra Coarse Crops: Thicker stemmed crops and adverse soybean conditions

*Remember to order hardware

Order process example

Use the example below to see how to use the 6 step guide to help select your MacDon knife assembly parts. Each listed number corresponds with the related step, showing you exactly where you need to look on the guide to help you select your knife assembly parts.

Example: This example shows the process for ordering a knife assembly for a Double knife FD75 that is 45' in length with Ultra-Coarse sections, both left and right hand sides.



- Double knife FD75 that is 45' in length with Ultra-Coarse sections, both left and right hand sides.
- Double knife FD75 that is 45' in length with Ultra-Coarse sections, both left and right hand sides.
- 3. Double knife FD75 that is **45' in length** with Ultra-Coarse sections, both left and right hand sides.
- If you are replacing a double knife assembly, are you replacing left side, right side, or both.
- Select the necessary parts that are required to replace your entire knife assembly (knife heads and splices)
- 6. Double knife FD75 that is 45' in length with **Ultra-Coarse sections**, both left and right hand sides.

2 series segmented knives

									SE	GME	NTED	KNIF	E ASSEMBLY	REFE	RENC	E GU	IDE						
		The	se Co	olum	nns s	how	the	Part	#'s	for t	he N	ew S	Segmented	Kniv	es a	nd tl	he qı	Jant	ities	requ	vired to	o make one	e complete assembly
	5	SK K	nife	Ass	emb	oly /	DK L	.eft-	han	d Kr	nife /	Asse	mbly		[ok r	light	-hai	nd K	nife	Assem	nbly	
							*****			-													
	Head Seg		nter eg		SK Tai	il			DK Ta	il (LH))		Splice*		DK	Tail (RH)			nter eg	Head Seg	Splice*	Section (Pack of 25)
Fine	286579	286581	286582	286747	286583	286584	286749	286590	286591	286592	286593	286595	286493	286869	286870	286871	286872	286873	286582	286581	286580	286493	286462
Coarse	286562	286564	286565	286742	286566	286567	286744	286573	286574	286575	286576	286578	286493	286864	286865	286866	286867	286868	286565	286564	286563	286493	286461
Ultra Coarse	286758	286760	286761	286762	286763	286764	286765	286766	286767	286768	286769	286770	286493	286874	286875	286876	286877	286878	286761	286760	286759	286493	286627
Double Knife [Drive																						
20'	1						1							1							1	1	1
25'	1							1					1		1						1	1	1
30'	1								1				1			1					1	1	1
35'	1									1			1		1				1		1	2	1
40'	1		1						1				2			1			1		1	2	1
41'	1		1								1		2			1			1		1	2	1
45'	1		1							1			2				1			1	1	2	1
50'	1	1										1	2					1		1	1	2	1
Single Knife D	rive																						
20'	1		1	1									2										1
25'	1	1			1								2										1
30'	1	1	1		1								3										1
35'	1	2				1							3										1
40'	1	2	1			1							4										1

Note: 15' Non-segmented knives are also available - Fine: 286882 (LH), 286881 (RH); Coarse: 286880 (LH), 286879 (RH); Ultra Coarse: 286884 (LH), 286883 (RH) * Splice includes installation hardware

1 series and prior segmented knives

									SEGM	IENTI	ED DO	DUBL	E KNIFE A	SSEM	BLY I	REFE	RENC	E GU	IDE								
	These Columns show the Part #'s for the New Segmented Knives and the quantities required to make one complete asse														ssembly												
		Left-hand Knife Assembly															R	ight	-har	nd Ki	nife	Asse	emb	ly			
	<u> </u>		^^ /	····.	<u></u>	^^^^			·····			•					·····	~~~~	·····						~~		MacDana Administra
	Head Seg	Cer Se					C)K Ta	il				Splice*				DK	Tail					nter eg	He Se	ad eg	Splice*	Section (Pack of 25)
Fine	279398	279399	170740	170819	279985	170821	279413	279415	279417	279419	279421	279423	129043	279986	279987	279989	279416	279418	279420	279422	279424	279399	170740	279414	279412	129043	279642
Coarse	279405	279406	170834	170836	279995	170837	279425	279427	279430	279431	279434	279436	129043	170839	170840	170841	279429	279432	279433	279435	279437	279406	170834	279426	279428	129043	279641
Ultra Coarse**	335533	335534	i.		1	ı.	ı	335525	335526	335529	335527	335528	129043	i.	i.	i.	335520	335522	335523	335519	335521	335534	I.	I.	335532	129043	294947
D/FD:																											
20'	1						1						1											1		1	1
25'	1							1					1				1								1	1	1
30'	1								1				1					1							1	1	1
35'	1									1			1						1						1	1	1
40'	1	1									1		2							1		1			1	2	1
45'	1	1										1	2								1	1			1	2	1
Draper Hea	ders 9)72 H	larv	/est	Hea	ader																					
21'	1			1									1			1									1	1	1
25'	1				1								1	1											1	1	1
30'	1					1							1		1										1	1	1
36'	1		1	1									2			1							1		1	2	1

Note: 20' Non-segmented RH knife assemblies for D/FD can be ordered as 279414 for a Fine assembly and 279426 for a Coarse assembly.

*Splice includes installation hardware

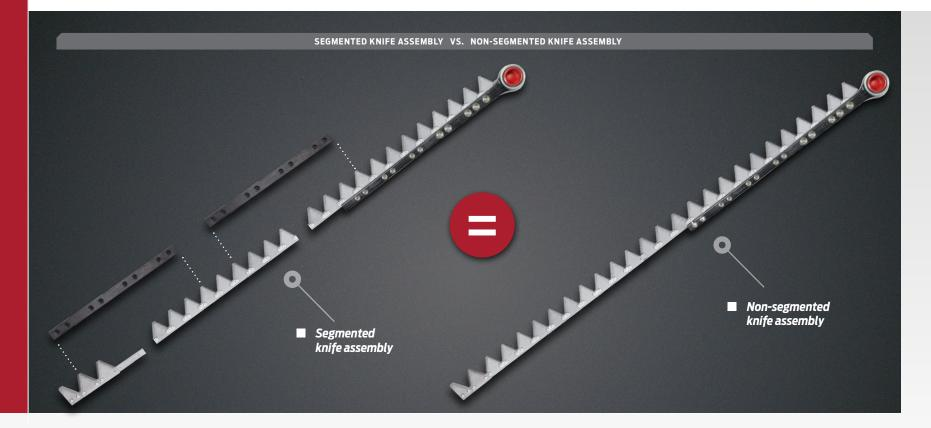
**Ultra Coarse is not available for all header widths

					SEGME	NTED SIN	GLE KNI	E ASSEM	BLY REF	ERENCE	GUIDE					
Knife Assembli	ies by Header Model & Size		The	se Colur	nns show	the Par	t #'s for t	he New S	Segment	ed Knive	s and the	e quantit	ies requi	red to ma	ake one comple	ete assembly
				<u></u>			~~~~	~~~~	\mathbf{M}							
		Head Seg	Center Seg						SK Tail						Splice*	Section (Pack of 25)
	Fine	279398	279399	170789	167971	279402	170805	170807	279984	279401	170809	279400	279404	279403	129043	279642
	Coarse	279405	279406	170835		279409	I.	170843	279994	279408	170844	279407	279411	279410	129043	279641
	Ultra-Coarse**	335533	335534	1	1	335536	I	1	I.	335535	I.		335530	335531	129043	294947
Draper	Headers D/FD - 9	974 Fle	exdraper	· - 972 /	⁄ 973 Hł	1-960	/ 962 /	′963 HI	H - 300	0 / 302	0 PT					
20'		1	1									1			2	1
21'		1	1	1											2	1
25'		1	1							1					2	1
30'	Fine (14/in), Coarse (9/in) &	1	2			1									3	1
35'	Ultra-Coarse (4/in)	1	2											1	3	1
36'		1	3						1						4	1
39'		1	3	1											4	1
40'		1	3										1		4	1
Auger H	leaders 910/9	12 (/	Fine Red	omme	nded)											
12'		1				1									1	1
14'	Fine (14/in)	1					1								1	1
16'		1						1							1	1
	Conditioner 4000		Fine Rec	omme	nded)											
9'	Fine (14/in)	1													1	1
	5010 / 5020		ine Rec	ommei	nded)											
12'		1				1									1	1
14'	Fine (14/in)	1					1								1	1
16'		1													1	
A30/40		•													,	,
14'	Fine (14/in) & Coarse (9/in)	1									1					1
16'		1													I	1

Same outstanding quality and durability

MacDon Segmented and Non-segmented knife assemblies are built to the same demanding specifications. All MacDon Segmented knife assemblies utilize precision machining and high strength carbon steel splice bars to ensure equivalent durability, longevity and impact resistance as production Non-segmented knives.

Have confidence ordering MacDon Segmented knives for your MacDon header.



C (9/in)

170670

RH

			NON SEGMENTED KNII	E ASSE	MBLY REFERI	ENCE GUIDE		
			Non Segmented	l Sickle K	(nife Assemb	lies		
	LH/RH	Fine / Coarse	Non-Segmented Knife			LH/RH	Fine/Coarse	Non-Segmented I
rape	r Headers 97	72 Harvest Header			Auger	Headers	920 / 930 / 933 / 9	22
2'	LH	F (14/in)	279929		14'	LH	F (14/in)	170786
	RH	F (14/in)	279938			RH	F (14/in)	279939
2'	LH	C (9/in)	279946		16'	LH	F (14/in)	170788
	RH	C (9/in)	279953			RH	F (14/in)	279940
5'	LH	F (14/in)	279931		18'	LH	F (14/in)	170790
	RH	F (14/in)	279939			RH	F (14/in)	279941
15'	LH	C (9/in)	279947		A30/4	40		
	RH	C (9/in)	279954		14'	LH	F (14/in)	279438
8'	LH	F (14/in)	279993			RH	F (14/in)	279439
	RH	F (14/in)	279941			LH	C (9/in)	279440
18'	LH	C (9/in)	279948			RH	C (9/in)	279441
	RH	C (9/in)	279955		16'	LH	F (14/in)	279438
D/FD:						RH	F (14/in)	170671
15'	LH	F (14/in)	279438			LH	C (9/in)	279440
	RH	F (14/in)	279439			RH	C (9/in)	170670
15'	LH	C (9/in)	279440		18'	LH	F (14/in)	170669
	RH	C (9/in)	279441			RH	F (14/in)	170671
						LH	C (9/in)	170668

Use this quick and easy guide for reference when replacing MacDon knife heads.

Simply find the MacDon model type and reference both header size and knife configuration in order to use the table to find the correct knife head.



LH/RH = Left hand/Rig	nt hand SK/Dk	(= Single Knife/Double Knife
FD2/D2:		
ONE SIZE FITS ALL	226941 (Fits LH & RH)	
FD1/FD75/FD70:		
SK	1 x 132896	
DK	1 x 132896 (LH)	1 x 132897 (RH)
D50/D60/D65/D1:		
SK20/25	1 x 120832	
SK30/35	1 x 132896	
DK15/20/25	2 x 120832	
DK30>	1 x 132896 (LH)	1 x 132897 (RH)
973/974:		
ONE SIZE FITS ALL	1 x 153812 (Fits LH & RH)	
972:		
SK<20	1 x 120832	
SK30/36	1 x 153812	
DK<30	2 x 120832 (LH & RH)	
DK30/36	1 x 153812 (LH)	1 x 158962 (RH)
960:		
ONE SIZE FITS ALL	1 x 37835 (Fits LH & RH)	
910/920/930/932:		
SK	1 x 120832	
DK	1 x 120832 (LH)	1 x 120832 (RH)

Additional quick reference knife parts

Find additional knife parts that are common wear items and essential to the maintenance of your MacDon knife assembly.

2 series

SICKLE SECTIONS

286461 - Standard Clearcut Coarse Section (25)
286462 - Standard Clearcut Fine Section (25)
286627 - Standard Clearcut Ultra Coarse Section (25)
286463 - Clearcut Coarse Top Countersunk Section (10)
286464 - Clearcut Fine Top Countersunk Section (10)
286465 - Clearcut Fine Bottom Countersunk Section (10)
286628 - Clearcut Ultra Coarse Top Countersunk Section (10)
286629 - Clearcut Ultra Coarse Bottom Countersunk Section (10)
286629 - Clearcut Ultra Coarse Bottom Countersunk Section (10)
286629 - Clearcut Ultra Coarse Bottom Countersunk Section (10)

HARDWARE

286475 - Standard Section Bolt 50 Pack, 18MM w/ Nuts
286476 - Knife Head Section Bolt - Short 25 Pack, 22MM w/ Nuts
286477 - Knife Head Section Bolt - Long 25 Pack, 29MM w/ Nuts
286478 - Center Overlap Section Bolt 25 Pack, 14MM w/ Nuts
286621 - Knife Splice Section Bolt 25 Pack, 22MM w/ Nuts
286481 - Knife Reinforcement Bar (Drive End) 25 Pack

OPTIONS

286861 - Center Overlap Coarse Section Kit
286862 - Center Overlap Fine Section Kit
286863 - Center Overlap Ultra Coarse Section Kit
286493 - Knife Splice/Repair Kit





SICKLE SECTIONS

279641 - Coarse Sickle Section, Pack of 25
279642 - Fine Sickle Section, Pack of 25
294947 - Ultra Coarse Sickle Section, Pack of 25
279314 - Coarse Top Countersunk Sickle Section, Pack of 10
279310 - Coarse Bottom Countersunk Sickle Section, Pack of 10
279316 - Fine Top Countersunk Sickle Section, Pack of 10
279312 - Fine Bottom Countersunk Sickle Section, Pack of 10
279468 - End Sickle Sections, Pack of 10



HARDWARE

135628 - Bolt, 0.67 in x 50 pack (Standard section bolt)
135626 - Nut, 50 pack (Standard section nut)
135630 - Bolt, 0.92 in x 50 pack (Splice bar bolt)
135632 - Bolt, 1.05 in x 50 pack (Long knife head bolt)
174165 - Bolt, 0.5 in x 50 pack (Countersunk bolt for overlap sections)
174857 - Reinforcement bar (Box of 25)

NUT & BOLT PACKAGES

- 52413 Standard Section Bolt, 50 Pack 5/8" w/ Nuts
- **52414** Long Knife Head Bolt, 25 Pack 11/8" w/ Nuts (Pre D/FD Series)
- **52415** Bottom Countersunk Bolt for Auger Headers, 25 Pack 19/32" (Pre A Series)
- **52416** Top Countersunk Bolt for Auger Headers, 25 Pack 1/2" (Pre A Series)
- 52417 Long Knife Head Bolt, 25 Pack 1" w/ Nuts
- 52418 Medium Knife Head Bolt, 25 Pack 7/8" w/ Nuts

OPTIONS

279996 - Center Overlap Fine Sickle Section Kit
279997 - Center Overlap Coarse Sickle Section Kit
335326 - Center Overlap Ultra Coarse Sickle Section Kit
129043 - Sickle Section Splice Kit (includes hardware)



Demand the best for your harvest...

1 series and prior

Ask for MacDon Performance Parts at your local MacDon Dealer

MacDon.com performanceparts@macdon.com